

# KENDRIYA VIDYALAYA AFSBKT, LUCKNOW

# HOLIDAY HOMEWORK

# CLASS-3

#### Dear children

- √<u>Appreciate Nature</u> Go for long walks in a park or garden with your family and friends.
- $\sqrt{\text{Good manners are the key}}$  Respect your parents, grandparents and all elders. Use three magical words (Sorry, Please and Thank you).
- √<u>Stay Fit, Stay Healthy</u> Play your favourite game / sport regularly.
- √<u>Learn about our Heritage</u> Find some time to visit museums and monuments. Read about them.
- √<u>Save Nature</u> Contribute to save our precious environment. Minimize the wastageof resources like water, fuel and electricity. Must do: • Eat healthy food and drink lots of water & juices.
- √Read every day. Watch less of T.V.
- √Revise the previous (done) work.

#### **Instructions for kids:**

- > Do your homework neatly and on your own.
- ➤ Learn and Revise all the work done in the class.
- ➤ Make your own time table forsummer vacations and get it laminated.

# For example:

Time	Activity	
8:00 -8:30 am	Wake up, brush teeth, take bath	

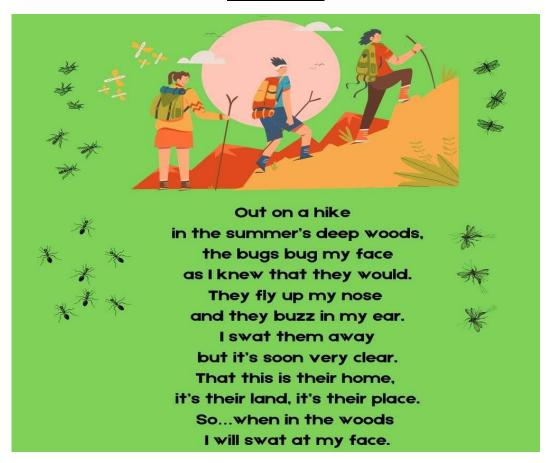
- ➤ Beforegoing to be datnight, plan your tasks for the next day and write them down in small diary. You can write at least 2-3 lines that what didyou do the whole day and what you will do the next day.
- > Prepare a folder, decorate it and bring your all holidays' activities init.

Do your work on A4 sheets

# **Guidelines for the parents:**

- •Spendsomequalitytimewithyourkids. Haveatleastonemeal with them. Playat least one indoor or outdoor game with them. Takethem to the park and share your childhood experiences with them.
- Encourageyourchildtogooutdoorsratherthansittingin frontofelectronic gadgets allday. Encourage your child to cultivate the reading habit. Getsome story books of their choice to read.
- Involve your child in some household choreslike laying the table, watering the plants, washingtheir ownplates, cleaningtheir cupboards etc...such type of activities givethemfirst-hand experience to become more confident andresponsible.
- Encourageyourchildtodotheirhomeworkontheirownbut.... underyour guidance.

# **ENGLISH**



## **LEARN THIS POEM**

- >A page of cursive handwriting on daily basis.
- ➤ <u>Reading time</u>: Reading story books enhance language and vocabulary. Make a habit of reading one story every day. Do loud reading in the presence of your family members for about half an hour. Reading can be done from any book of your choice. You may read the stories online. (READ ALONG APP can be used)

# **WEEK 1 (8 MAY to 13 MAY)**

# **Activity Time**

- 1. Write five describing words showing facial expressions. Paste their pictures and write the expression shown.
- 2. Make a word train of twenty words and also paste suitable pictures. For e.g. (Kangaroo----ox----x) You can take any word to start.

# **WEEK 2 (15 MAY to 20 MAY)**

## **Learning time**

- 3. Learn a poem of your choice—about an Astronaut.
- 4. Write and learn to speak few lines about 1. Good Manners 2. Cleanliness 3. Discipline
- 5. "Kitchen is the only place which binds the entire family together." Mention the most delicious dish prepared and share its recipe with us.

# WEEK 3 (22 MAY to 27 MAY)

#### **Listening time**

- 6. Children love to listen stories below are the few links. https://youtu.be/oes1PE58WQE
- 7. Write five lines about your best friend.

https://youtu.be/kAo4-2UzgPo

Write five qualities you have and qualities you want to inculcate.

8. Make a list of 15 naming words you heard in a day.

### WEEK 4 (29 MAY to 3 JUNE)

#### **Conversation time**

9. Follow the link below for English conversations.

https://youtu.be/8irSFvoyLHQ

https://youtu.be/hHqql0gh2h0

10. Record a video talking to one of your family members in English and send it to your English teacher. Don't forget to prepare.

### WEEK5 (5JUNE to 10 JUNE)

11. Write and learn these set of homophones. Also use them in your own sentences to differentiate the meaning.

WEAK	WEEK
STEAL	STEEL
MEAT	MEET
WAIT	WEIGHT
MADE	MAID
SOME	SUM
HOUR	OUR
SON	SUN
SEA	SEE
FAIR	FARE
WAY	WEIGH
HOLE	WHOLE
TO	TWO, TOO
MAIL	MALE

KNOW	NO
DIE	DYE
EYE	I
DEAR	DEER
BUY	BY, BYE
CELL	SELL
ALOUD	ALLOWED
SEA	SEE

# WEEK 6 (12 JUNE to 16 JUNE)

Compile all your work. Arrange your bag and be ready, to be back in school

```
9-May-23
10-May-23 <a href="http://epathshala.nic.in/watch.php?id=24">http://epathshala.nic.in/watch.php?id=24</a>
11-May-23
12-May-23 □□ □□□
    14-May-23
18-May-23 □□ □□□
    19-May-23
21-May-23
23-May-23
    25-May-23
27-May-23 □□□□
    28-May-23
29-May-23 000000 00 000000 00 000000 |
31-May-23 □□ □□□
    4-Jun-23
5-Jun-23
9-Jun-23 000000000 00 000000 00 000000 00 00000 |
```

10-Jun-23		100 00000 00 00000 <b> </b>
11-Jun-23		
12-Jun-23		
13-Jun-23	·	-0000 00 000 00 00000 0000 000000 000 0
14-Jun-23		
15-Jun-23		
16-Jun-23		
17-Jun-23		

# KENDRIYA VIDYALAYA AFS BKT, LUCKNOWHOLIDAY HOMEWORK

## CLASS-3

# **Instructions for students:**

- .All the answers must be written in an A4 size paper.
- .Stitch all the paper and keep in a stick file.
- .Proper care should be taken for handwriting.
- .Decorate the paper with boarder lines.
- .Draw pictures wherever needed.

# **MATHS**

WEEK 1 (8 MAY to 13 MAY)

- 1. Draw a Rangoli pattern by taking dots and colour. Draw any 5 patterns.
- 2. Draw the front and side view of

A building

A TV

A table

A Car

Stairs of your house or temple


WEEK 2 (15 MAY to 20 MAY)

- 1. Write the alphabets which can be divided into equal mirror halves. Draw any 3 mirrorhalves picture of alphabets.
- 2. Write the digits which can be divided into equal mirror halves. Draw any 3 numbers and show mirror halves.
- 3. Draw any two objects other than the textbook which can not be divided equal mirror halves. 4. PLANTA SAPLING AND COUNT THE LEAVES AND FLOWERS EVERY DAY.

  WRITE DOWM IN YOUR NOTEBOOK.

# WEEK 3 (22 MAY to 27 MAY)


1.Write and practice multiplication table from 2 to 10.2.Write the number names.



# WEEK 4 (29 MAY to 3 JUNE)

#### **Activity time**

10. Draw a place value chart and write the given numbers in it and show place value of colourednumber.



# WEEK 5 (5 JUNE to 10 JUNE)

# **Mental Maths Activity**

1. Write the numbers as the clues given.

I have 9 in my name and I am very close to 70 .....

I am 20 less than the double century .....

2. Solve the following word problems.

Dhoni scored 183 in a cricket match. How much would he need for a double century?

# (a) 123 HTO

# WEEK 6 (12 JUNE to 16 JUNE)

Find the rate of the following objects in your local market and answer the following.

items	Price per kgbrinjai
Potato TomatoRio	ce
Dal	
1-Which item is c	ostlier than other items?
2- Which item is o	cheapest?

# SUMMER HOLIDAYS HOMEWORK CLASS -III SUB-MATHEMATICS 2023-2024 SESSION

1. FIRST WEEK (8-13 May): Complete the table -



	Word Form	Standard	Expanded
		Form	Form
1	Twenty-one		
2			30 + 8
3	One hundred		
	thirty-one		
4		15	
5		45	
6			50 + 6

2.SECOND WEEK (15-20 May) -. Draw the charts of five alphabets that can be divided into two mirror halves.

3.THIRD WEEK (22-27 May) - Make any game which involves mathematics for example: snakes and ladders.

4.FOURTH WEEK (29-3 June) -Make pla-cards of tables from 8-12.For example:

**5.FIFTH WEEK (5-10 June)** -Visit market or any other place in surroundings and write down the list of 3D objects.

6.SIXTH WEEK(12-16 June) Using bindis ,write down the place values of the following: (a) 256, (b) 125, (c) 471, (d) 365, for example:

# PLANT A SAPLING AND COUNT THE LEAVES AND FLOWERS EVERY DAY. WRITE

# HOLIDAY HOMEWORK (SUMMER VACATION) SUBJECT- COMPUTER CLASS-III

Write following questions and answer in your note book.

# Introduction of computer

# Q.1 What is Computer?

Ans: Introduction of computer:-

- Computer is an electronic machine developed by human beings.
- It takes input from user.
- It processes input data and gives output (result).
- It makes our work faster and easier.
- It is multitasking machine.

#### Q.2 Write the uses of Computer?

Ans: Uses of Computer:-

- I. Playing games.
- II. Typing documents, letters and applications.
- III. Storing data
- IV. Watching movies.
- V. Listening music
- VI. Doing calculation
- VII. Sending/receiving e-mail etc.

# Q.3Write about the places of use of Computer?

Ans: Today, computers are being used in most of the fields of life such as:-

- I. Homes
- II. Schools
- III. Offices
- IV. Shops
- V. Hospitals
- VI. Banks
- VII. Post offices
- VIII. Railway stations
- IX. Airports etc.

# Q.4 How does a computer function?

Ans: - Functions of computer:

- I. INPUT- It takes an input from the user.
- II. PROCESS- It processes on the data.
- III. **OUTPUT-** It gives the **output**according to the input.

### Q.5 Write the names of Input devices, processing device and Output devices.

Ans:- Input devices- 1. Keyboard 2. Mouse. 3. Joystick 4. Camera 5. Scanner 6. Light pen. 7. Microphone etc.

**Processing device- CPU** (Central Processing Unit).

Output Devices- Monitor, Printer, Speaker

#### Q.6 ExplainCentral Processing Unit.

**Ans:** The Central Processing Unit (CPU) processes the input data and produces an output. The CPU is called Processing device. It is the brain of computer. It controls all the parts of the computer system.

### Q.7 Explain Memory of a Computer?

Ans: Alarge amount of data can be stored on the computer. To store the data, the computer has a memory inside its CPU. This memory is called the **Hard Disk**. Some external memories such as **DVD-ROM**, **CD-ROM** and **Pen drive** are used to store the data.

# Q.8 What are features or qualities of Computer?

Ans: Computer has many unique features that make it truly an amazing machine. Some of them are:

- 1. Fast- it works really very fast.
- 2. Accurate- it processes the data accurately.
- 3. Not get tired- it does not get bored and tired.
- 4. **Multitasking-** it can do more than on task at a time.
- 5. **Storing data-** it can store a large amount of data.

#### Q.9 How many types of Computers are there?

**Ans: 1.Personal Computers (PCs)-** These types of computers are made to use by one person at a time. Examples- Desktop, Laptop and palmtop computers are called Personal Computers.

Name	Size	Speed
Laptop Computers	Small	Good
Palmtop Computers	Very Small (eg- Tablet)	Good
Desktop	Medium	Good

- **2. Workstation-** It looks like a desktop computer. It is faster and more powerful than a desktop computer. It is used in graphic designing, animation and in developing the games.
- **3. Mainframe Computer-** Mainframe is a very large, fast and powerful computer. Some mainframe computers are so large that they occupy as much large space as of a room. It is used in big organisations where large amount of data is required. More than hundred peoples can use the Mainframe computer at the same time.
- **4. Super Computer**-Super Computer is the largest and fastest of all types of computers. It can process very large amount of data very quickly. A Super computer is used in big organisations and government Sectors. It helps in complex tasks such as weather forecast, climatic research and rocket launch. It is used in defence and atomic research.

#### Q.10 How do you shut down computer? Write steps.

Ans: Click on Star Button ⇒ Go to Power button ⇒ Choose Shut Down.